Improving the Process of Metallic Fuels Production through the Solar Carbothermal Reduction of Magnesia

Youssef Berro, Jean Puig, Marianne Balat-Pichelin

Laboratoire PROcédés, Matériaux et Energie Solaire PROMES-CNRS, UPR 8521 7 rue du four solaire, 66120 Font-Romeu, France youssef.berro@promes.cnrs.fr; jean.puig@promes.cnrs.fr; marianne.balat@promes.cnrs.fr

Abstract - Recent studies focused on the carbothermal reduction of magnesia as a possible production process of metallic Mg powders that can be used as transportation fuels due to their high energetic value, absence of greenhouse gas emissions, and the ability to regenerate them (through reduction/combustion cycles). Herein, we investigated the development of the reduction process, under vacuum, in the Sol@rmet reactor using concentrated solar energy and charcoal reducing agent as sustainable sources. We proved that the reduction is improved by controlling various parameters as the argon flow, the heating rate, the retention time, the type of filter collector, and the binder used to form the C/MgO pellets. In fact, a circulating swirl flow inside the reactor allows to prevent the condensation of the produced Mg inside the reactor and to purge out the produced CO, thus reducing its partial pressure and accelerating the reaction. Moreover, using a metallic filter has improved the collection of produced magnesium powders. Finally, we found that poly vinyl alcohol (PVA) and bentonite binders have a catalytic effect on the reaction with the best Mg yield of around 96%, with 96% Mg purity, reached when the temperature is raised progressively over 22 min. and using 5% starch + 5% bentonite binders.

Keywords: metallic fuels, carbothermal reduction, magnesia, concentrated solar energy, Sol@rmet reactor.

1. Introduction

Today, the debate continues worldwide considering two related critical issues, the depletion of fossil fuels and the global warming [1]. The interest of using metallic powders as transportation fuels comes from their high energetic value, the absence of greenhouse emissions during their combustion, and the ability to regenerate them [2]. The prospect of regenerating metallic fuels, through the reduction of their combustion oxide products, using concentrated solar energy comes from the production of sustainable energy-carrying materials through combustion/reduction cycles.

Previous thermodynamic studies proved that the reduction of magnesia can be assisted using carbon reducing agents as the equilibrium temperature is decreased from 3700 to 2130 K [3], [4]. The use of vacuum-assisted solar furnace is advantageous as it reduces the reduction temperature with lower exergy cost [5]. In fact, the onset temperature of the magnesia carbothermal reduction decreases from 1800 to 1300 K as the pressure decreases from P_{atm} to 10 Pa [6]. Xiong et *al.* [7] proved that under low pressure and considerable flow rate, the CO partial pressure is reduced, which limits the gassolid reaction and promotes the solid-solid MgO-C phase boundary reaction. Further, operating under vacuum conditions will prevent the possible oxidation (through the backward reaction with CO) of the produced metallic powders during their condensation, which allows to obtain a high purity product [7], [8]. Moreover, a slow preheating will decrease the starting and average temperatures of the reaction, which will necessitate longer reaction times meaning more MgO sintering. Hence, the use of concentrated solar energy is advantageous as high temperatures can be reached rapidly [9], [10].

Early experimental research by Fruehan et *al.* [11] in 1996, proved that coconut charcoal is more reactive than graphite during magnesia reduction as it have higher surface area (of 1050 m²/g) allowing a higher contact area with MgO. In addition, they confirmed that the reaction rate declines as the carbon particle size and the carbon content decrease. In fact, an excess of carbon (C/MgO = 2) will improve the reduction yield [11]. Later kinetic studies proved that the reduction rate is faster using charcoal than with graphite (thermal gravimetric) [12] or carbon black (solar-driven) [13], and then it follows the same trend. This behavior is attributed to the two-step reaction where at low temperature, the rate is favored by the MgO/C contact (solid-solid reaction affected by the carbon surface area). Whereas at high temperature (or longer time), due to the MgO sintering, the rate is determined by the gas-solid reactions independently from the carbon type. Recently, Puig et *al.* [14] proved that a C/MgO molar ratio of 1.25 is sufficient and that biochar carbon gives better yield than carbon

black (by around 5%) with a product purity higher than 90%. Moreover, they confirmed that the progressive rise of the temperature, during alumina carbo-reduction under 900 Pa, allows to limit the formation of undesirable by-products as CO emission is spread out over time, and thus to obtain higher yield and metal content [15]. Similar conclusion was obtained during the magnesia reduction, showing that reducing the heating rate improves both the reaction rate and yield [16], [17].

One important parameter during the carbothermal reduction of magnesia is the milling of the C/MgO reactants as the weight loss rises from 24% without milling to 40, 51, 58, and 67% with 1, 2, 4, and 8 h of milling respectively. Increasing the milling time affects the size of MgO particles (decrease from 50 to 15 nm) and the specific surface area of the MgO/C sample (increase from 5 to 110 m²/g) [18], [19]. Additionally, CaF₂ binder proved to have a catalytic effect during the carbothermal reduction of magnesia at 1723 K under 30-100 Pa, as the reduction rate increases with an optimal quantity of 5% CaF₂ [20]. Moreover, mechanical tests showed that pellets with 5% bentonite / 5% starch binders have the best strength where the bentonite conserves the strength under heat while the starch is decomposed into char, which might be profitable for the later-on reduction process [21].

Herein, we investigated the amelioration of the carbothermal reduction of magnesia in the Sol@rmet reactor using concentrated solar energy for the production of metallic Mg powders. This can be achieved by adjusting the circulation of the argon flow (controlling $P_{reactor}$ and P_{CO}), increasing the temperature progressively and adding various binders.

2. Experimental Setup

The carbothermal reduction of magnesia was performed in the Sol@rmet reactor using a 1.5 kW solar furnace that concentrate the solar power up to 11000 suns. The reaction temperature was controlled by opening the shutter placed between the heliostat and the parabolic mirror as shown in **Fig. 1**. The Sol@rmet reactor consists of a cooled metallic part and a glass dome allowing the passage of the solar radiations (see **Fig. 2**). An optical monochromatic (5 μ m) pyrometer (Heitronics K15.42 II) was used to measure the temperature of the sample and supposing that the emissivity of the sample is of 0.95 at this wavelength. However, modelling results showed that the temperature of the pyrometer is 100-200 K higher than the real temperature of the sample surface [14]. Vacuum was applied using a dry primary pump (Edwards nXDS15i) having a maximum pumping rate of 15 m³/h. The operating pressure inside the reactor was regulated by controlling the argon flow using mass flow controllers. Pure MgO (Sigma-Aldrich, 325 mesh, > 99%) and birch charcoal (Carbon Terra, C > 94%, Ø < 12µm), with a C/MgO ratio of 1.25, were milled mechanically using Fritsch Pulverisette 4 mill. Various binders as poly vinyl alcohol (PVA), bentonite, and starch (Avedex 36 LAC 14, Avebe) were added with different percentages. Cylindrical pellets (Ø = 8 mm, t = 2-3 mm) were then formed by dry pressing powders at one ton.

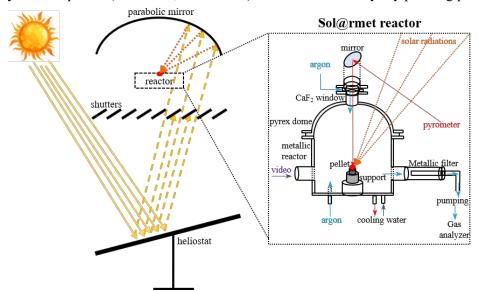


Fig. 1: Scheme of the experimental set-up including the concentrating solar system and the Sol@rmet reactor.

All experiments were performed when the direct normal irradiation (DNI) is of 900-1020 W/m² with a change less of 3% during each experiment. The produced powders were collected on a porous stainless-steel filter (98% retention of 0.2 µm particles) placed on the entry of the pumping tube (with a small quantity on the reactor walls), while the produced CO and CO₂ were analysed during the reaction using the Xstream gas analyser. The collected powders were analysed by X-ray diffraction (PANanalytical X'Pert Pro) and the percentages of Mg and MgO were quantified using Highscore Plus software (comparing to International Centre for Diffraction Data ICDD files using reference intensity ratio technique).




Fig. 2: Photos of the Sol@rmet reactor during the reaction (left), and seconds after the end of the reaction (right).

The performance of the magnesia reduction was determined by computing the magnesium metallic yield (y_{Mg}) according to *equation (1)*, where m_{Mgmax} is the maximum quantity of Mg that can be produced taking into account the initial molar quantity of MgO. $\% Mg_{filter}$ and $\% Mg_{reactor}$ are the percentages of Mg in the collected powders on the filter and the reactor walls, respectively. The accuracy of the Mg quantification method was estimated to be lower than 10% for an Mg percentage higher than 90% [14]. Thus, a relative error of about $\pm 5\%$ is considered for the results of the Mg yield.

$$y_{Mg}(\%) = 100 * (m_{filter} * \% Mg_{filter} + m_{reactor} * \% Mg_{reactor})/m_{Mgmax}$$
(1)

3. Results and Discussion

3.1. Effect of Circulating Argon Flow

Preliminary experiments for the carbothermal reduction of magnesia in the Sol@rmet reactor were performed by increasing the temperature progressively to optimize the process. During these experiments (A1-A9), the carrier gas was injected either from the upper part only or from the upper/lower parts of the reactor. Under the primary vacuum, the reactor pressure was adjusted to 900-1000 Pa by controlling the argon flow. Results, presented in **Table 1**, show the importance of creating a swirl circulation flow in the reactor, which prevents the deposition of produced metal powders on the glass dome and allows purging the produced CO from the reactor and thus reducing its partial pressure and accelerating the reaction.

Comparing tests A1 and A2 proved that the calcination of MgO reactant (at 1273 K for 3 h) improves the reaction yield. Furthermore, adding PVA binder, as in test A3, increases the metallic yield by around 10%. However, it appears from test A4 (no binder) that lowering the reaction time, and thus increasing the pellet temperature gives a yield of 52% suppressing the beneficial effect of PVA. During all previous tests (A1-A4), the main problem is the deposition of the

produced magnesium on the reactor walls and glass dome. Thus, in the following tests (A5-A9), argon is injected from both the upper and lower parts of the reactor, which creates a swirl flow inside the reactor and improves the reduction. This is observed in test A5, where using a non-controllable upper/lower argon flow allows to achieve a total yield of 67%. The textural properties of the produced powders, collected on the filter, after test A5 are determined by scanning electron microscopy (SEM) measurements and the corresponding images (**Fig. 3**) showed that 10-100 μ m agglomerates of micron and submicron grains were obtained.




Fig. 3: Scanning electron microscopy images of the produced Mg agglomerates (left) of submicron grains (right) collected on the filter after test A5.

Changing the carrier gas into 90%Ar-10%CO, in test A6, decreases the yield to around 30%, thus it is not advantageous to use 10%CO as it promotes the reverse reaction. During test A7, pure MgO is used to reduce the steps of the process. The argon flow is injected from the upper and lower parts of the reactor at 0.5 and 3 L/min respectively. High temperatures, up to 2300 K, are reached giving 54% Mg yield (92% Mg purity on the filter). However, this value is much lower than that obtained in test A5 using calcined MgO. In test A8, the ceramic filter is replaced by a metallic filter, which improves the collection of metallic products and increases the yield to 68%. Increasing the pellet weight, in test A9, is advantageous giving highly pure Mg powders (95%) with the maximal yield of 69% and temperatures attaining 2550 K.

Table 1. Tests for the improvement of the solar carbothermal reduction of magnesia, operating conditions, wig yield and purity.								
Test	MgO	pellet	observations	Т	time	Mg yield*	Purity	
		(mg)	observations	(K)	(min.)	(%)	(%Mg _{filter})	
A1	pure	145.3	pure MgO	1610-1800	prog 28 + held 2	32	60	
A2	calcined	139.3	calcined MgO	1920-2190	prog 28 + held 7	39	60	
A3	calcined	141.5	+ PVA binder	1790-2170	prog 28 + held 5	48	82	
A4	calcined	139.4	lower reaction time	1920-2230	prog 15 + held 9	52	87	
A5	calcined	138.7	non-controllable upper/lower flow	1930-2100	prog 15 + held 9	67	84	
A6	calcined	139.7	90%Ar-10%CO flow	1940-2090	prog 16 + held 9	29	87	
A7	pure	137.2	controllable upper/lower flow	2160-2290	prog 15 + held 5	54	92	
A8	pure	139.7	use of metallic filter	1970-2130	prog $15 + held 2$	68	87	
A9	pure	397.8	higher pellet mass	1780-2550	prog 26 + held 3	69	95	

Table 1: Tests for the improvement of the solar carbothermal reduction of magnesia: operating conditions, Mg yield and purity.

* The magnesium yield percentage accounts the powders collected on the filter and the reactor walls (see equation 1).

3.2. Effect of Milling and Binders

The following experiments (B1-B6) were performed using a double argon flow, of 1 and 3.5 L/min from the upper and lower parts of the reactor respectively, giving an operating pressure of 835-845 Pa. They are performed by increasing the temperature progressively (opening shutter) each two minutes, and the reaction is ended when the CO production becomes lower than 200 ppm (around 2-3 min). Thus, the total time of the reaction is around 22-23 min. **Table 2** presents the conditions (temperature and DNI) and the gas production (CO and CO₂) progress with time during the reduction of the C/MgO + 10% PVA pellet (test B1).

Time	Shutter	DNI		CO peak	CO ₂ peak	
(min)	opening (%)	(W/m^2)	T (K)	(ppm)	(ppm)	
0	10	917	940	28	228	
2	15	919	1300	434	142	
4	20	919	1520	376	37	
6	30	922	1800	911	*	
8	40	922	2020	1942	*	
10	50	925	2130	6426	*	
12	60	925	2250	3784	*	
14	70	926	2340	2105	*	
16	80	929	2480	1468	*	
18	90	927	2530	407	*	
20	100	929	2570	405	*	
22	100	929	2560	180	*	

Table 2: Parameters progress with time during the reduction of the C/MgO + 10% PVA pellet (test B1): conditions (T and DNI) and gas production (CO and CO₂).

The temperature profile during the reduction of the C/MgO + 10% PVA pellet (test B1) is illustrated as a function of the reaction time and shutter opening in **Fig. 4**. The collected powders (on the filter or in the reactor) are analysed by XRD and quantified to determine their purities. The XRD pattern of the powders collected on the filter after the reduction of the C/MgO + 10% PVA pellet is presented in **Fig. 5**, where only Mg and MgO peaks are detected and quantified.

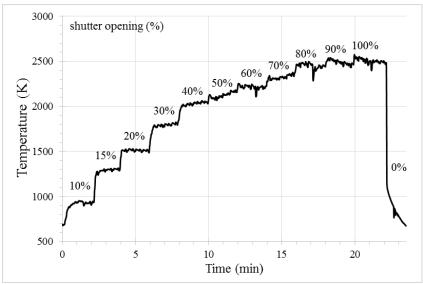


Fig. 4: Temperature profile as a function of time and shutter opening during the reduction of C/MgO + 10% PVA pellet (test B1).

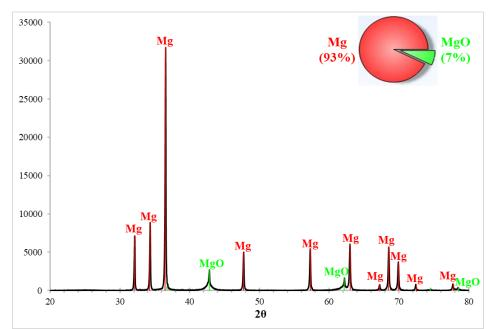


Fig. 5: XRD pattern of the powders collected from the filter after the reduction of the C/MgO + 10% PVA pellet (test B1).

The performance of various C/MgO pellets, depending on the binder type (PVA, starch, and/or bentonite), is examined and compared in **Table 3**. When using 10% PVA (test B1), most of the products are collected on the metallic filter with a 93% purity and a total Mg yield (filter + reactor) of 83%. This value is much better than those obtained during the preliminary experiments (tests A1-A9) in the first section where a maximum of 69% is reached. This difference highlights the effect of the mechanical milling of the carbon and magnesia particles together before forming the pellets. This could be attributed to the decrease of the size of the C and MgO particles and the increase of the C/MgO surface contact, thus accelerating the phase boundary reaction that proved to be the rate-controlling step during the high temperature reduction. When using 5% starch + 5% bentonite as binders (tests B2 and B3), a metal yield up to 96% with 96% Mg purity is achieved with only 5 mg of the pellet remains. The difference between the two tests can be attributed to the DNI (B2: 951-962 W/m² and B3: 998-1004 W/m²), as the temperature at 15% shutter opening during B2 is of 1250 K compared to 1300 K during B3.

Test	binder	m _{pellet} (mg)	T _{max} (K)	m _{remain} (mg)	m _{filter} (mg)	%Mg _{filter} *	m _{reactor} (mg)	%Mg _{reactor} *	Mg yield (%)
B1	10% PVA	252	2570	21.1	82.7	93	10.1	83	84.7
B2	5% starch + 5% bentonite	248	2480	10.1	77.3	96	21.4	58	87.4
B3	5% starch + 5% bentonite	248	2480	5	85.7	96	21.8	58	95.8
B4	5% starch + 5% bentonite	208	2390	4.2	69.1	96	15.4	58	90.6
B5	10% starch	250	2540	17.4	74.7	93	9	74	76.2
B6	5% starch	253	2600	12	79.6	93	10.7	74	77.4

Table 3: Performance of various pellets depending on the binder type during the carbothermal reduction of magnesia.

* XRD analysis are performed for tests B1, B3 (same value admitted for B2 and B4), and B6 (same value for B5).

MMME 102-6

When the pellet mass is reduced to 200 mg (test B4), the reaction yield decreases slightly to around 91%, which is consistent with previous results (comparing tests A8 and A9) proving that increasing the pellet weight will improve the reduction rate. During tests B5 and B6, starch is used as a binder with 10% and 5% respectively, giving yields of about 76-77% with a smaller preference when less binder is used. Thus, comparing all experiments proved that PVA and bentonite binders act as catalysts for the carbothermal reduction of magnesia. Around 12 mg of the pellet did not react during test B6, and are characterized by XRD proving that the remaining part consists of a mix of magnesia (54%), magnesium carbonate Mg(CO₃) (around 29%), and carbon (17% including 9% graphite).

4. Conclusion

The advantageous properties of the metallic powders when used as transportation fuels make it necessarily to develop new sustainable processes for their production. Hence, we investigated the improvement of the vacuum-assisted carbothermal reduction of magnesia in the Sol@rmet reactor using concentrated solar energy and charcoal reducing agent as renewable sources. Experiments proved that creating a good circulating swirl flow of the carrier gas inside the reactor, through the injection from the upper and lower parts of the reactor, would reduce the CO partial pressure through its purging and thus accelerating the reaction rate. Moreover, increasing the reaction temperature progressively over a reduced retention time allows achieving higher temperatures and thus higher reduction yields. Further, using a metallic filter improves the collection of the produced magnesium powders. Finally, results showed that PVA and bentonite binders have a catalytic effect during the reaction with a highest Mg yield value, of 96% with 96% Mg purity, reached using a C/MgO molar ratio of 1.25 with 5% starch + 5% bentonite binder (maximal temperature around 2500 K). However, despite that higher temperatures (up to 2600 K) are reached when using 5% starch, lower Mg yield is obtained (77%).

Acknowledgements

This study in funded through the STELLAR project by the "Agence Nationale de la Recherche (ANR)" contract n° ANR-18-CE05-0040-02.

References

- [1] M. Höök and X. Tang, "Depletion of fossil fuels and anthropogenic climate change A review," *Energy Policy*, vol. 52, pp. 797–809, 2013.
- [2] J. M. Bergthorson, S. Goroshin, M.J. Soo, P. Julien, J. Palecka, D.L. Frost, and D.J. Jarvis, "Direct combustion of recyclable metal fuels for zero-carbon heat and power," *Appl. Energy*, vol. 160, pp. 368–382, 2015.
- [3] A. Steinfeld, P. Kuhn, and Y. Tamaura, "CH₄-utilization and CO₂-mitigation in the metallurgical industry via solar thermochemistry," *Energy Convers. Manag.*, vol. 37, no. 6–8, pp. 1327–1332, 1996.
- [4] A. Steinfeld and R. Palumbo, "Solar Thermochemical Process Technology," in *Encyclopedia of Physical Science and Technology*, Elsevier, 2003, pp. 237–256.
- [5] E. Balomenos, D. Panias, and I. Paspaliaris, "Exergy Analysis of Metal Oxide Carbothemic Reduction under Vacuum Sustainability prospects," *Int. J. Thermodyn.*, vol. 15, no. 3, pp. 141–148, 2012.
- [6] J. Puig and M. Balat-Pichelin, "Production of metallic nanopowders (Mg, Al) by solar carbothermal reduction of their oxides at low pressure," J. Magnes. Alloys, vol. 4, no. 2, pp. 140–150, 2016.
- [7] N. Xiong, Y. Tian, B. Yang, B. Xu, T. Dai, and Y. Dai, "Results of recent investigations of magnesia carbothermal reduction in vacuum," *Vacuum*, vol. 160, pp. 213–225, 2019.
- [8] I. Hischier, B.A. Chubukov, M.A. Wallace, R.P. Fisher, A.W. Palumbo, S.C. Rowe, A.J. Groehn, and A.W. Weimer, "A novel experimental method to study metal vapor condensation/oxidation: Mg in CO and CO₂ at reduced pressures," *Sol. Energy*, vol. 139, pp. 389–397, 2016.
- [9] I. Vishnevetsky and M. Epstein, "Solar carbothermic reduction of alumina, magnesia and boria under vacuum," *Sol. Energy*, vol. 111, pp. 236–251, 2015.
- [10]I. Vishnevetsky, "Solar Thermal Reduction of Metal Oxides as a Promising Way of Converting CSP Into Clean Electricity on Demand," in *Proceedings of the ISES Solar World Congress 2015*, Daegu, Korea, 2016, pp. 1–12.

- [11] R. J. Fruehan and L. J. Martonik, "The Rate of reduction of MgO by carbon," *Metall. Trans. B*, vol. 7, no. 4, pp. 537–542, 1976.
- [12]L. Rongti, P. Wei, M. Sano, and J. Li, "Kinetics of reduction of magnesia with carbon," *Thermochim. Acta*, vol. 390, no. 1–2, pp. 145–151, 2002.
- [13]G. Levêque and S. Abanades, "Investigation of thermal and carbothermal reduction of volatile oxides (ZnO, SnO₂, GeO₂, and MgO) via solar-driven vacuum thermogravimetry for thermochemical production of solar fuels," *Thermochim. Acta*, vol. 605, pp. 86–94, 2015.
- [14] J. Puig and M. Balat-Pichelin, "Experimental carbothermal reduction of MgO at low pressure using concentrated solar energy," J. Min. Metall. Sect. B Metall., vol. 54, no. 1, pp. 39–50, 2018.
- [15]J. Puig, M. Balat-Pichelin, and E. Beche, "Solar metallurgy for the production of Al and Mg particles," in AIP Solar PACES 2017 Conference Proceedings, Santiago, Chile, 2018, vol. 2033, pp. 140002.
- [16]L. Rongti, P. Wei, and M. Sano, "Kinetics and mechanism of carbothermic reduction of magnesia," *Metall. Mater. Trans. B*, vol. 34, no. 4, pp. 433–437, 2003.
- [17]L. Rongti, P. Wei, M. Sano, and J. Li, "Catalytic reduction of magnesia by carbon," *Thermochim. Acta*, vol. 398, no. 1–2, pp. 265–267, 2003.
- [18]M. Nusheh, H. Yoozbashizadeh, M. Askari, N. Kuwata, J. Kawamura, J. Kano, F. Saito, H. Kobatake, and H. Fukuyama, "Effect of Mechanical Milling on Carbothermic Reduction of Magnesia," *ISIJ Int.*, vol. 50, no. 5, pp. 668–672, 2010.
- [19]B. A. Chubukov, A. W. Palumbo, S. C. Rowe, M. A. Wallace, and A. W. Weimer, "Enhancing the Rate of Magnesium Oxide Carbothermal Reduction by Catalysis, Milling, and Vacuum Operation," *Ind. Eng. Chem. Res.*, vol. 56, no. 46, pp. 13602–13609, 2017.
- [20] Y. Tian, T. Qu, B. Yang, Y.-N. Dai, B.-Q. Xu, and S. Geng, "Behavior Analysis of CaF₂ in Magnesia Carbothermic Reduction Process in Vacuum," *Metall. Mater. Trans. B*, vol. 43, no. 3, pp. 657–661, 2012.
- [21]B. A. Chubukov, A. W. Palumbo, S. C. Rowe, M. A. Wallace, K. Y. Sun, and A. W. Weimer, "Design and Fabrication of Pellets for Magnesium Production by Carbothermal Reduction," *Metall. Mater. Trans. B*, vol. 49, no. 5, pp. 2209– 2218, 2018.